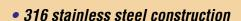






CHEMICAL COUPLINGS 25 SERIES

Featuring...
Snap-tite quality with
superior pressure
and flow characteristics
over the competition

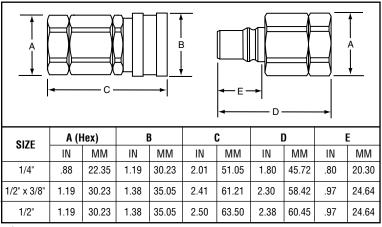


- Dependable operation
- PTFE or Kel F seal available
- Sizes 1/4", 1/2" x 3/8" and 1/2"
- Safety sleeve lock available
- Tubular valve design
- Operating pressures to 1000 psi (70 bar)

25 Series quick disconnects are ideally suited for systems that must come in contact with families of fluids that have widely varying chemical characteristics. Liquids such as aromatic hydrocarbons, alcohols, esters, ketones, ethers, strong caustics, sulfuric acid and hydroflouric acid as well as many other highly corrosive materials pose no problem for the 25 Series. They may also be used with cryogenic liquids under certain conditions when Kel F seals are specified.

This design utilizes a barrel-type valve construction with a seal mounted in the valve to assure equalized valve-seat sealing. A unique lip seal provides a highly reliable seal in the connected position and acts as a wiper when disconnecting.

TECHNICAL AND DIMENSIONAL INFORMATION*

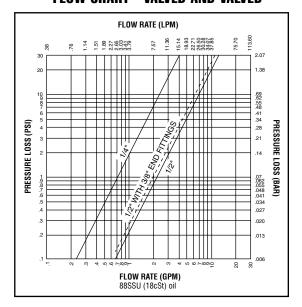


*NOTE: Dimensions and outlines are the same for both valved and plain units.

PRESSURE RATINGS

SIZE	MAXIMUM WORKING		MINIMUM BURST	
	PSI	BAR	PSI	BAR
1/4"	1,000	70	2,000	140
1/2" x 3/8"	1,000	70	2,000	140
1/2"	1,000	70	2,000	140

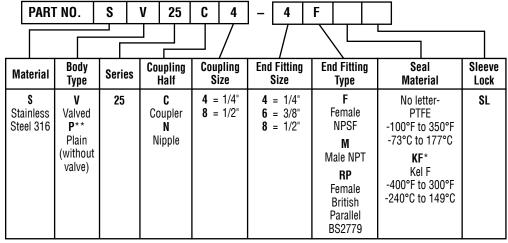
FLOW CHART - VALVED AND VALVED



ACCESSORIES

SIZE	PRESSURE CAP	DUST CAP	DUST PLUG
1/4"	SPC25-4	SDC25-4	SDP25-4
1/2"	SPC25-8	SDC25-8	SDP25-8

HOW TO ORDER



^{*}Kel-F seal is installed in coupler only. Mating nipple supplied with PTFE only.

! WARNING !

FAILURE OR IMPROPER SELECTION OR IMPROPER USE OF THE PRODUCTS AND/OR SYSTEMS DESCRIBED HEREIN OR RELATED ITEMS CAN CAUSE DEATH, PERSONAL INJURY AND/OR PROPERTY DAMAGE.

This document and other information from Snap-tite, Inc., its subsidiaries and authorized distributors, provides product and/or system options for further investigation by users having technical expertise. It is important that you analyze all aspects of your application and review the information concerning the product or system in the current product catalog. Due to the variety of operation conditions and applications for these products or systems, the user, through its own analysis and testing, is solely responsible for making the final selection of the products and systems and assuring that all performance, safety and warning requirements of the application are met.

The products described herein, including without limitation, product features, specifications, designs, availability and pricing, are subject to change by Snap-tite, Inc.
and its subsidiaries at any time without notice.

DISTRIBUTED BY:

美国Snap-Tite授权

信德迈科技(北京)有限公司 CNMEC Technology

代理商 地址:北京市朝阳区望京街10号望京SOHO-T1-C座2115室

邮编:100102

*Tel: 010-8428 2935 | * Fax: 010-8428 8762

*手机:139 1096 2635

*电子邮件: sales@cnmec.biz 主页:http://www.cnmec.biz

01-0019BE-0412

ISO-9001 Certified

^{**}Valved nipple/plain coupler combination will not activate valving in nipple. Single shut-off should be specified with valving in coupler half.